RoHS

COMPLIANT

Vishay Sfernice

Molded and Insulated Wirewound Power Resistors Axial Leads



www.vishay.com

FEATURES

- 1 W to 10 W
- Excellent stability = Typical drift ± 1 % after 2000 h
- High power = Up to 10 W (25 °C)
- Low ohmic values = 0.01 Ω available
- Electrical insulation
- Climatic protection
- Material categorization: For definitions of compliance please see <u>www.vishay.com/doc?99912</u>

DIMENSIONS in millimeters							
25 min. A 25 min.	MOLDED	PROTECTION					
	SERIES AND STYLE	Α	ØВ	Ø C ± 0.1	WEIGHT (g)		
	58BSI	6.5 ± 0.2	2.4 ± 0.1	0.6	0.3		
<u>ØC</u> ØВ	63BSI	10 ± 0.2	3.7 ± 0.1	0.0	0.45		
INSULATED	68BSI	15 ± 0.5	5.6 ± 0.2	0.8	1.3		
$\begin{array}{c c} 25 \text{ min.} & A & 25 \text{ min.} \\ \hline \bullet & \bullet & \bullet \\ \hline \bullet & \bullet & \bullet \\ \end{array}$	INSULATED	PROTECTION					
ØE ØB Ø1.2 ^{±0.02}	516BSI	17 ± 2	5.5 ± 1		1.6		
	523BSI	24 ± 2	5.5 ± 1		2.5		
	923BSI	26 ± 2	10 ± 1.5	0.8	6		
45° chamfer / /// max. 0.25 deep 4 4	932BSI	34 ± 3	10 ± 1.5	ſ	7.5		
→ + → +	947BSI	51 ± 3	10 ± 1.5		10		

STANDARD ELECTRICAL SPECIFICATIONS								
MODEL	SIZE	RESISTANCE RANGE Ω	RATED POWER P _{25°C} W	LIMITING ELEMENT VOLTAGE V	TOLERANCE ± %	TEMPERATURE COEFFICIENT ± ppm/°C		
58BSI	058	0.1 to 2K	1	50	0.5, 1, 2, 5	100, 300		
63BSI	063	0.025 to 4K	2	120	0.5, 1, 2, 5	100, 300		
68BSI	068	0.01 to 15K	3	200	0.5, 1, 2, 5	100, 300		
516BSI	516	0.01 to 20K	4	200	0.5, 1, 2, 5	100, 300		
523BSI	523	0.015 to 40K	5	250	0.5, 1, 2, 5	100, 300		
923BSI	923	0.02 to 60K	6	300	0.5, 1, 2, 5	100, 300		
932BSI	932	0.035 to 100K	8	500	0.5, 1, 2, 5	100, 300		
947BSI	947	0.06 to 150K	10	750	0.5, 1, 2, 5	100, 300		

TECHNICAL SPECIFICATIONS										
VISHAY SFERN	ICE SERIES	58BSI	63BSI	68BSI	516BSI	523BSI	923BSI	932BSI	947BSI	
Ohmic Range in Relation to	± 100 ppm/°C	± 0.5 % ± 5 %	0.1 Ω 2 kΩ	0.1 Ω 4 kΩ	0.1 Ω 15 kΩ	0.1 Ω 20 kΩ	0.1 Ω 40 kΩ	0.1 Ω 60 kΩ	0.1 Ω 100 kΩ	0.1 Ω 150 kΩ
Temperature Coefficient	± 300 ppm/°C	±1% ±5%	-	0.025 Ω < 0.1 Ω	0.01 Ω < 0.1 Ω	0.01 Ω < 0.1 Ω	0.015 Ω < 0.1 Ω	0.02 Ω < 0.1 Ω	0.035 Ω < 0.1 Ω	0.06 Ω < 0.1 Ω

Revison: 19-Apr-13

1 For technical questions, contact: <u>sfer@vishay.com</u>

Document Number: 50011

THIS DOCUMENT IS SUBJECT TO CHANGE WITHOUT NOTICE. THE PRODUCTS DESCRIBED HEREIN AND THIS DOCUMENT ARE SUBJECT TO SPECIFIC DISCLAIMERS, SET FORTH AT www.vishay.com/doc?91000

www.vishay.com

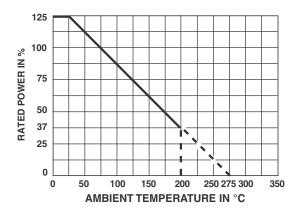
MECHANICAL SPECIFICATIONS						
Mechanical Protection	Molded or painted (insulated)					
Resistive Element CuNi or CrNi						
Substrate Alumina						
Connections	Sn/Ag/Cu 99/0.3/0.7					

Vishay Sfernice

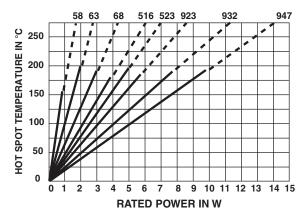
ENVIRONMENTAL SPECIFICATIONS						
Temperature Range - 55 °C to + 275 °C						
Climatic Category 55/200/56						

PERFORMANCE							
TESTS	CONDITIONS	REQUIREMENTS	TYPICAL VALUES AND DRIFTS				
IEC 60115-1 Dielectric Strength 1000 V _{RMS} for 923 t 500 V _{RMS} for 58 to		± (0.1 % + 0.05 Ω)	± (0.1 % + 0.05 Ω)				
IEC 60115-1Short Time Overload $5 P_n/5$ s for $P_r < 5$ W $10 P_n/5$ s for $P_r \ge 5$ W		± (0.2 % + 0.05 Ω)	± (0.1 % + 0.05 Ω)				
Endurance IEC 60115-1 90'/30' <i>P</i> _r at 25 °C, 2000 h		± (1 % + 0.05 Ω)	± (0.1 % + 0.05 Ω)				
Endurance at High Temperature 250 h at 275 °C		± (0.5 % + 0.05 Ω)	± (0.3 % + 0.05 Ω)				
Thermal Shock Load at 100 % P _r followed by cold temp. exposure at - 55 °C		± (0.2 % + 0.05 Ω)	± (0.1 % + 0.05 Ω)				
IEC 60115-1 Climatic Sequence - 55 °C/+ 200 °C 5 cycles 5 cycles		\pm (0.5 % + 0.05 Ω) Insulation resistance \ge 100 MΩ	\pm (0.3 % + 0.05 Ω) Insulation resistance > 10 G Ω				
Damp Heat, Steady State	IEC 60115-1/IEC 60068-2-78 56 days, 40 °C, 93 % RH	$\begin{array}{c} \pm \mbox{ (0.5 \% + 0.05 Ω)} \\ \mbox{ Insulation resistance } \geq 100 $M\Omega$ \end{array}$	\pm (0.3 % + 0.05 Ω) Insulation resistance > 10 G Ω				
Moisture Resistance MIL-STD-202 method 106		$\pm (0.2 \ \% + 0.05 \ \Omega)$ Insulation resistance $\geq 100 \ M\Omega$	\pm (13 % + 0.05 Ω) Insulation resistance > 10 GΩ				
Shock	MIL-STD-202 100 <i>g</i> method 205 - test C	± (0.1 % + 0.05 Ω)	± (0.05 % + 0.05 Ω)				
Vibration	MIL-STD-202 method 204 - Test D: 20 <i>g</i> 10Hz/2000 Hz	± (0.1 % + 0.05 Ω)	± (0.05 % + 0.05 Ω)				

POWER RATING



TEMPERATURE RISE



MARKING

GEKA trademark, model, style, nominal resistance (in Ω), tolerance (in %), manufacturing date. Because of lack of space, small styles are marked with ohmic value (in Ω), and tolerance (in %) only.

Revison: 19-Apr-13

2

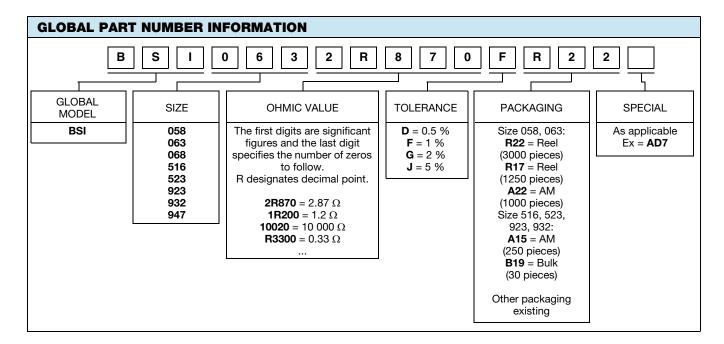
For technical questions, contact: <u>sfer@vishay.com</u> THIS DOCUMENT IS SUBJECT TO CHANGE WITHOUT NOTICE. THE PRODUCTS DESCRIBED HEREIN AND THIS DOCUMENT ARE SUBJECT TO SPECIFIC DISCLAIMERS, SET FORTH AT <u>www.vishay.com/doc?91000</u>

www.vishay.com

Vishay Sfernice

BSI

ORDERING INFORMATION									
BSI	63	U22	2 %	± 100 ppm/°C	TR300	e1			
MODEL	STYLE	OHMIC VALUE	TOLERANCE	TEMPERATURE COEFFICIENT	PACKAGING	LEAD (Pb)-FREE			



THIS DOCUMENT IS SUBJECT TO CHANGE WITHOUT NOTICE. THE PRODUCTS DESCRIBED HEREIN AND THIS DOCUMENT ARE SUBJECT TO SPECIFIC DISCLAIMERS, SET FORTH AT www.vishay.com/doc?91000



Vishay

Disclaimer

ALL PRODUCT, PRODUCT SPECIFICATIONS AND DATA ARE SUBJECT TO CHANGE WITHOUT NOTICE TO IMPROVE RELIABILITY, FUNCTION OR DESIGN OR OTHERWISE.

Vishay Intertechnology, Inc., its affiliates, agents, and employees, and all persons acting on its or their behalf (collectively, "Vishay"), disclaim any and all liability for any errors, inaccuracies or incompleteness contained in any datasheet or in any other disclosure relating to any product.

Vishay makes no warranty, representation or guarantee regarding the suitability of the products for any particular purpose or the continuing production of any product. To the maximum extent permitted by applicable law, Vishay disclaims (i) any and all liability arising out of the application or use of any product, (ii) any and all liability, including without limitation special, consequential or incidental damages, and (iii) any and all implied warranties, including warranties of fitness for particular purpose, non-infringement and merchantability.

Statements regarding the suitability of products for certain types of applications are based on Vishay's knowledge of typical requirements that are often placed on Vishay products in generic applications. Such statements are not binding statements about the suitability of products for a particular application. It is the customer's responsibility to validate that a particular product with the properties described in the product specification is suitable for use in a particular application. Parameters provided in datasheets and/or specifications may vary in different applications and performance may vary over time. All operating parameters, including typical parameters, must be validated for each customer application by the customer's technical experts. Product specifications do not expand or otherwise modify Vishay's terms and conditions of purchase, including but not limited to the warranty expressed therein.

Except as expressly indicated in writing, Vishay products are not designed for use in medical, life-saving, or life-sustaining applications or for any other application in which the failure of the Vishay product could result in personal injury or death. Customers using or selling Vishay products not expressly indicated for use in such applications do so at their own risk. Please contact authorized Vishay personnel to obtain written terms and conditions regarding products designed for such applications.

No license, express or implied, by estoppel or otherwise, to any intellectual property rights is granted by this document or by any conduct of Vishay. Product names and markings noted herein may be trademarks of their respective owners.

Material Category Policy

Vishay Intertechnology, Inc. hereby certifies that all its products that are identified as RoHS-Compliant fulfill the definitions and restrictions defined under Directive 2011/65/EU of The European Parliament and of the Council of June 8, 2011 on the restriction of the use of certain hazardous substances in electrical and electronic equipment (EEE) - recast, unless otherwise specified as non-compliant.

Please note that some Vishay documentation may still make reference to RoHS Directive 2002/95/EC. We confirm that all the products identified as being compliant to Directive 2002/95/EC conform to Directive 2011/65/EU.

Vishay Intertechnology, Inc. hereby certifies that all its products that are identified as Halogen-Free follow Halogen-Free requirements as per JEDEC JS709A standards. Please note that some Vishay documentation may still make reference to the IEC 61249-2-21 definition. We confirm that all the products identified as being compliant to IEC 61249-2-21 conform to JEDEC JS709A standards.